

UVic CES Faculty Report for Courses Offered in HS (201601)

UVic Course Experience Survey - Spring 2016

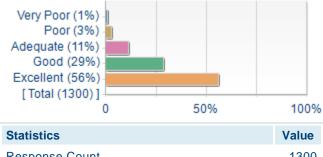
Project Audience 5068 Responses Received 1303 Response Ratio 26%

Creation Date Wed, May 11, 2016



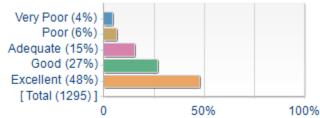
I Instructor's Teaching - Students' Ratings on the Following Statements:

1. The instructor was prepared for course sessions 2. The instructor's explanations of concepts were



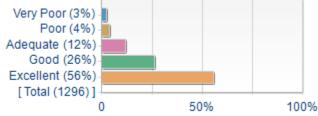
Response Count	1300
Mean	4.36
Median	5.00
Standard Deviation	+/-0.87





Statistics	Value
Response Count	1295
Mean	4.07
Median	4.00
Standard Deviation	+/-1.12





Statistics	Value
Response Count	1296
Mean	4.28
Median	5.00
Standard Deviation	+/-0.99

7. The instructor demonstrated respect for students 8. Overall, the instructor was effective in this course

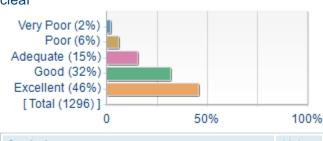
Response Count

Standard Deviation

Mean

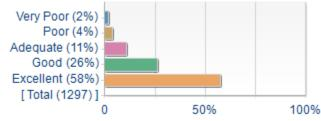
Median

clear



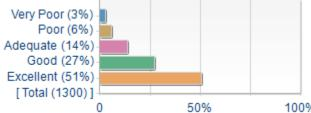
Statistics	Value
Response Count	1296
Mean	4.13
Median	4.00
Standard Deviation	+/-1.00





Statistics	Value
Response Count	1297
Mean	4.34
Median	5.00
Standard Deviation	+/-0.93

6. The instructor was helpful in providing feedback to you to improve your learning in this course



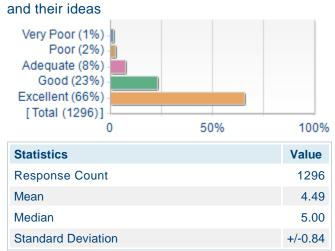
Statistics		Value
0	50%	100%
[Total (1300)]		
Excellent (51%)		
G000 (27%)-		

1300

4.17

5.00

+/-1.05



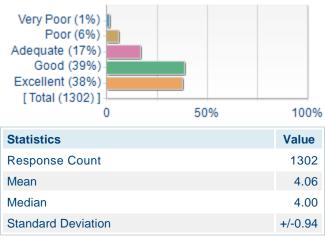
Very Poor (2%) Poor (5%) Adequate (11%) Good (28%) Excellent (53%) [Total (1297)]		
0	50%	100%
Statistics		Value
Response Count		1297

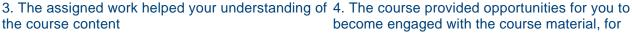
	1201
Mean	4.27
Median	5.00
Standard Deviation	+/-0.97

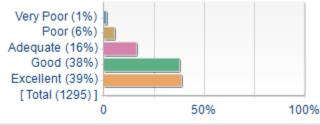
Copyright University of Victoria

II Course Design - Students' Ratings on the Following Statements:

1. The course structure, goals and requirements were clear

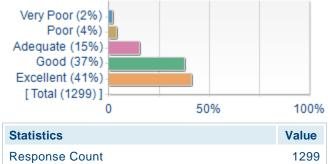






Statistics	Value
Response Count	1295
Mean	4.07
Median	4.00
Standard Deviation	+/-0.95

5. The methods of assessment used to evaluate your learning in the course were fair



4.12

4.00

_		0	50%
	Value		50%
	1302	Statistics	
		Deenenge Count	

manuals) were clear

Very Poor (1%)

Adequate (17%)

Excellent (39%)

[Total (1297)]

Poor (5%)

Good (38%)

Response Count	1297
Mean	4.09
Median	4.00
Standard Deviation	+/-0.92

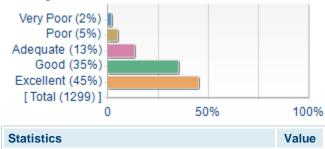
100%

Value

2. The materials provided for learning the course

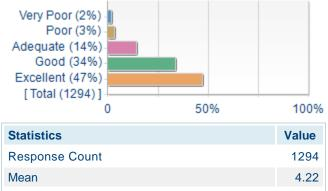
content (e.g. handouts, posted material, lab

4. The course provided opportunities for you to become engaged with the course material, for example through class discussions, group work, student presentations, on-line chat, or experiential learning



otationoo	Value
Response Count	1299
Mean	4.17
Median	4.00
Standard Deviation	+/-0.95

6. The course provided relevant skills and information (e.g. to other courses, your future career, or other contexts)



Mean

Median

i.			1	
	Standard Deviation	+/-0.94		N
Ľ				S

4	Median	4.00
	Standard Deviation	+/-0.92

7. Overall, the course offered an effective learning
experience

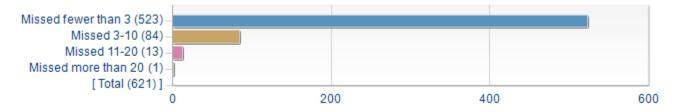
Very Poor (2%) Poor (5%) Adequate (14%) Good (36%) Excellent (43%) [Total (1295)] 0	50%	100%
Statistics		Value
Response Count		1295
Mean		4.14
Median		4.00
Standard Deviation		+/-0.97

III Statements About The Students:

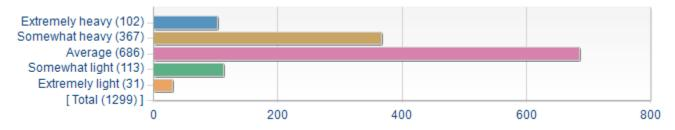
Interest (240) Interest (240) Program requirement (999) Program requirement (999) Reputation of Instructor (19) Program requirement (19) Timetable fit (24) Program requirement (1301) 0 200 400 600 800 1000

My primary reason for taking the course.

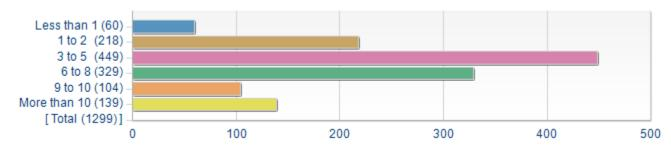
The approximate number of classes or labs that I did not attend



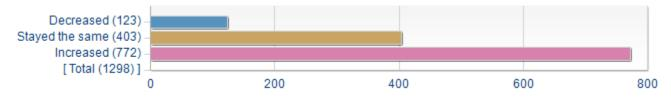
Relative to other courses I have taken at UVic, the workload in this course was



The approximate number of hours per week I spent studying for this course outside of class time:

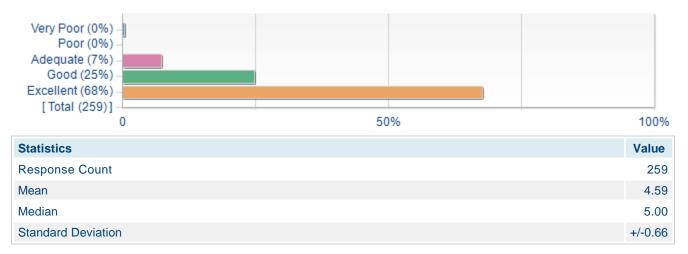


As a result of my experience in this course, my interest in the material:

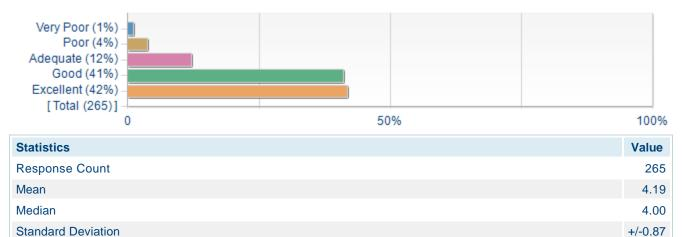


IV Additional Statments:

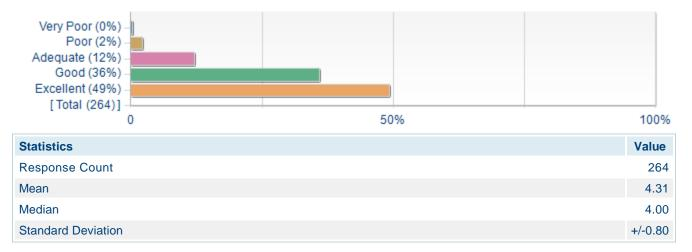
The classes began on time.



The course content prepared you for the assignments and/or exam.

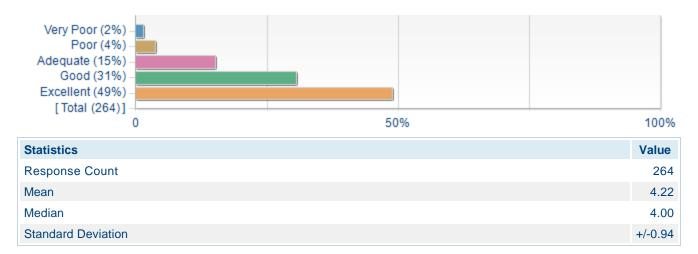


The instructor made good use of the course pack and/or text.

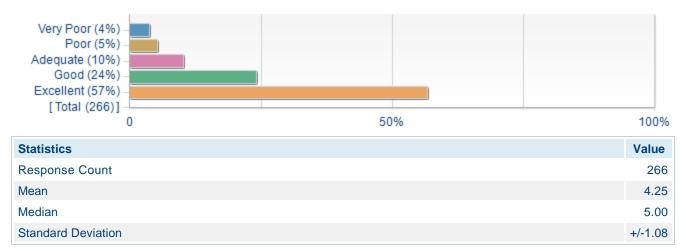


The instructor helped to keep discussions focused, relevant and coherent.

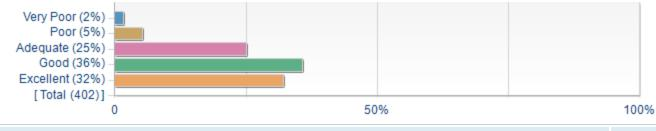
Copyright University of Victoria



I would take another class from instructor .

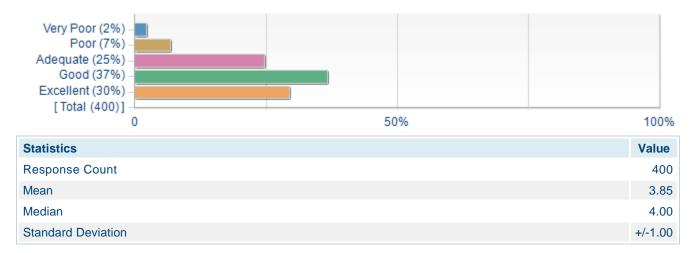


The goals for this course were clear and relevant to my learning.

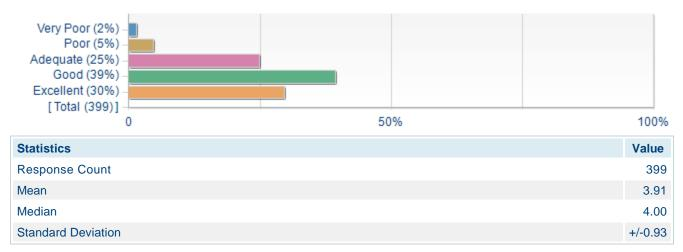


Statistics	Value
Response Count	402
Mean	3.91
Median	4.00
Standard Deviation	+/-0.97

The textbook and/or readings supported my learning.



The assignments were appropriate for the goals of the course.

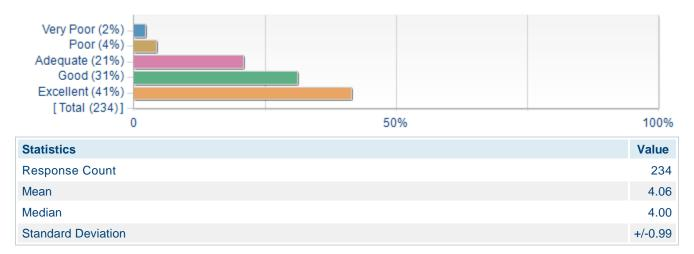


The student discussions and learning activities enhanced my learning.

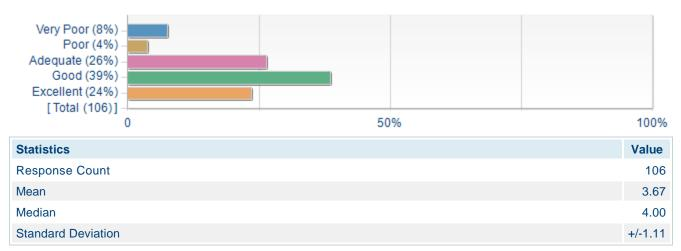
50%	100%
	50%

Statistics	Value
Response Count	402
Mean	3.86
Median	4.00
Standard Deviation	+/-0.98

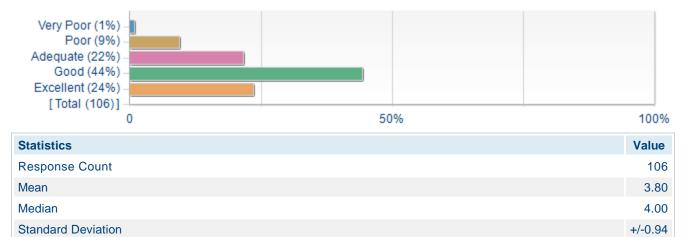
The practica course provided opportunities to demonstrate what I had learned (For practice courses only).



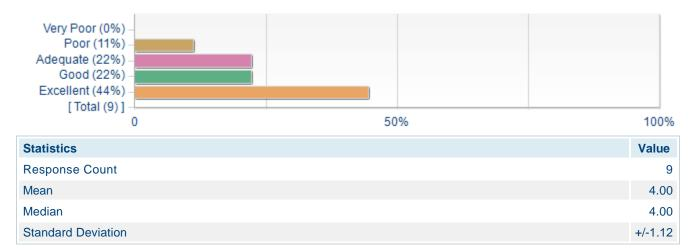
Overall, I would rate my experience in the Program so far as:



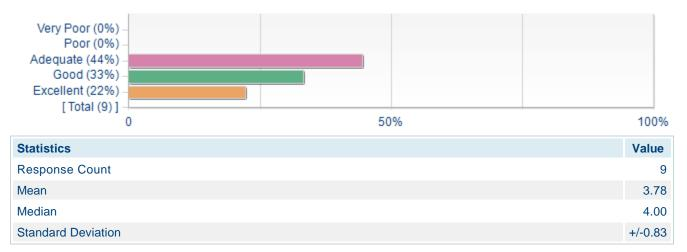
I would rate the ease of use of online resources (e.g., the Moodle site, discussion forums, etc.) as:



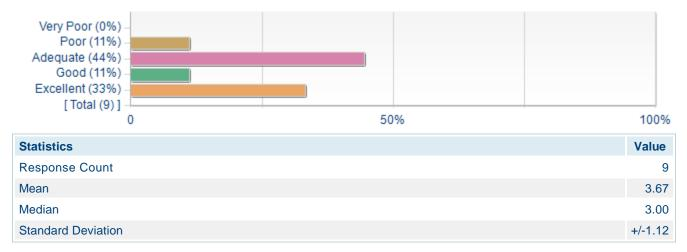
I rate the navigability of the online course materials as



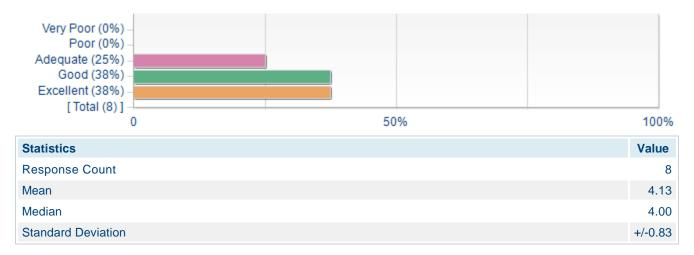
The online technologies (discussion boards, websites, software, etc.) enhanced my understanding of the course content as



Overall, would rate the effectiveness of the orientation module to prepare me for the first term as



Overall, I would rate my experience in the MACD program so far as



My Instructor gave time in class to complete this survey.

Options	Count	Percentage
Yes	125	10%
No	412	33%
Does not apply (online course, field course, etc.)	697	56%